## A VERTICAL INTEGRATED PV COMPANY

Independent Power Producer (IPP) with industrial capabilities comprised of 3 business lines that participate in the entire value chain of the solar PV business, improving margins & enabling synergies

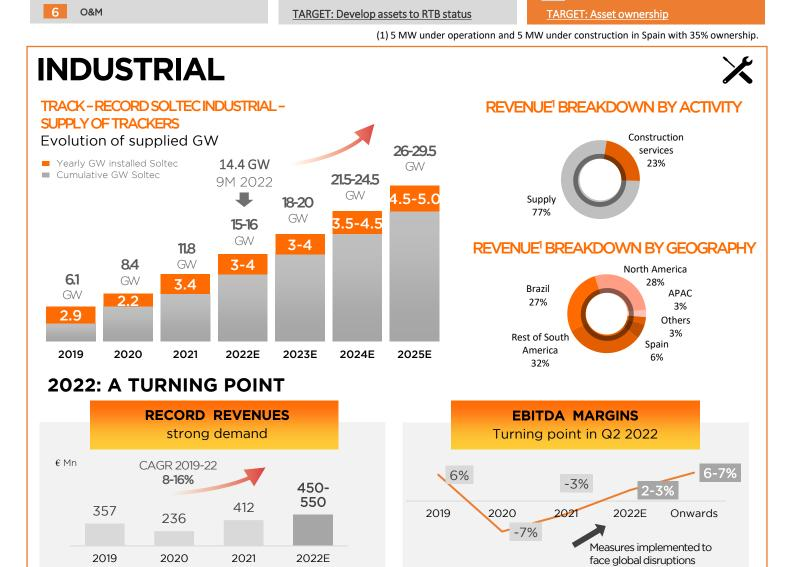
services

Commissioning



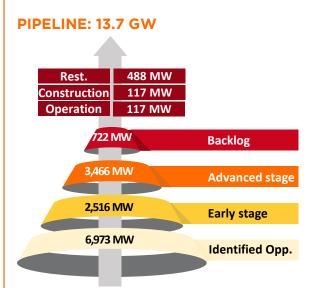
5

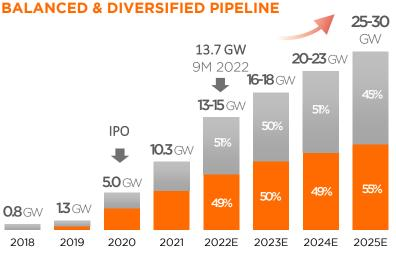
Ongoing Performance Optimization



## PROJECT DEVELOPMENT







Europe

#### **CO-DEVELOPMENT AGREEMENTS**

#### TOTAL

- Country: Spain
- Size: 468 MW
- Year: 2020
- Total (65%) Soltec (35%)

IMPACT IN EBITDA: €9.3 Mn IMPACT IN NET PROFIT: €4.5 Mn

#### **AQUILA CAPITAL**

- Country: Italy
- Size: 1.2 GW
- Year: 2021
- Aquila (51%) Soltec (49%)

IMPACT IN EBITDA: €14.7 Mn IMPACT IN NET PROFIT: €14.1 Mn

#### ACEA

Country: Italy

Americas

Size: 340 MW

**UNDER CONSTRUCTION** 

- Year: 2022
- ACEA (51%) Soltec (49%)

IMPACT IN EBITDA: €7.3 Mn IMPACT IN NET PROFIT: €7.0 Mn

#### Cash generated 2022-2025 ASSET ROTATION STRATEGY €65-70 Mn €60-65 Mn €17 Mn €55-60 Mn €15-17 Mn **ASSET 12-15**GW 1288 MW **1.1-1.3** GW ROTATION 600-900 MW 600-700 MW Rotation of projects to third parties<sup>1</sup> 2021 2022E 2023E 2025E 2024E **TOTAL** 600-1.000 MM 800-1200 MM 1350-1600 MA 1,500-1,900 MW c.10% c.15-20% c.20% c.20-23% **ASSET** 350-400 MW **OWNERSHIP** 250-300 MW Rotation of 150-200 MW projects to SAM **115**MW 70% Europe – 30% Latam 2025E 2022E 2023E 2024E (1) Assets are rotated in different development stages

## **ASSET MANAGEMENT**

**UNDER OPERATION** 



## LA ASOMADA<sup>(1)</sup> Location Murcia, Spain

4.5 MWp

## PEDRANÓPOLIS Location Sao Paulo, Brazil Capacity 112.5 MWp

# Location Minas Gerais, Brazil Capacity 112.5 MWp

LA ISLA <sup>(1)</sup>	
Location	Murcia, Spain
Capacity	4.5 MWp



Selling energy date
Feb 2022



Selling energy date **Nov 2022** 



Selling energy date

Dec 2022



Selling energy date **Dec 2023** 

Capacity